



Active Ownership Report: 2019

When Investors entrust us with their assets and savings, it is our duty to serve their interests by providing investment solutions with the goal to deliver competitive and long-term performance. Our firm commitment to Sustainable Investment with ESG Inside is an integral part of this duty.

ESG Inside is about making better-informed investment decisions – addressing issues of risk, problems, and dilemmas, and influencing portfolio companies through active ownership to contribute to a positive outcome.

Active ownership – through direct dialogue and voting at the annual general meetings – is an important part of our ability to create long-term value to the companies we invest in and to our investors.

We believe it is more responsible to address material ESG matters as investors rather than refraining from investing when issues of concern arise, leaving the problem to someone else to solve. Our portfolio managers are the change agents who can impact companies to manage risks and opportunities.

The aim of our Active Ownership Report covering two parts 'Engagement Report' and 'Voting Report' is to provide our investors and stakeholders with regular updates on our progress and results.

The two parts of the report



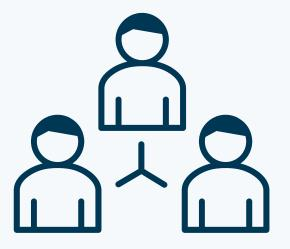
Part 1: Engagement Report



Part 2: Voting Report



Active Ownership Report: 2019 Part 1: Engagement Report



This presentation is intended to be used as marketing material as defined by the European Directive 2014/65/EU dated 15 May 2014 (MiFID II) in Austria, Belgium, Denmark, Finland, France, Germany, Luxembourg, the Netherlands, Norway, Sweden, Switzerland and the United Kingdom.

Engagement Report introduction



We believe that fund-manager-driven dialogue with companies is the most effective as the investment teams are the experts of their respective strategies and portfolios, and tasked with the buy/sell decision.



Our investment teams engage on a regular basis with companies on material ESG matters to understand their risks and opportunities, and to support their growth and development.



We log and monitor company dialogue and progress to ensure a structured engagement process.



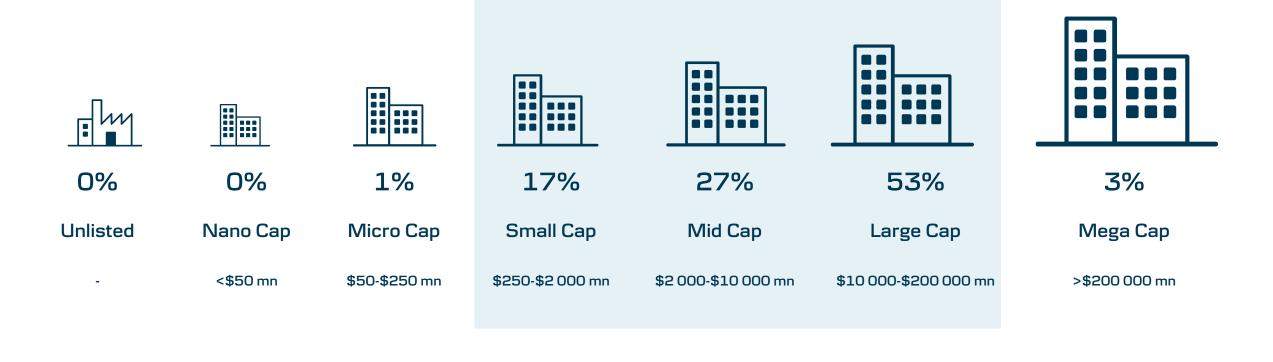
In 2019, Danske Invest investment teams have had the following engagement activities

Companies	313
Country domiciles	29
ESG engagement topics	102
Interactions	564





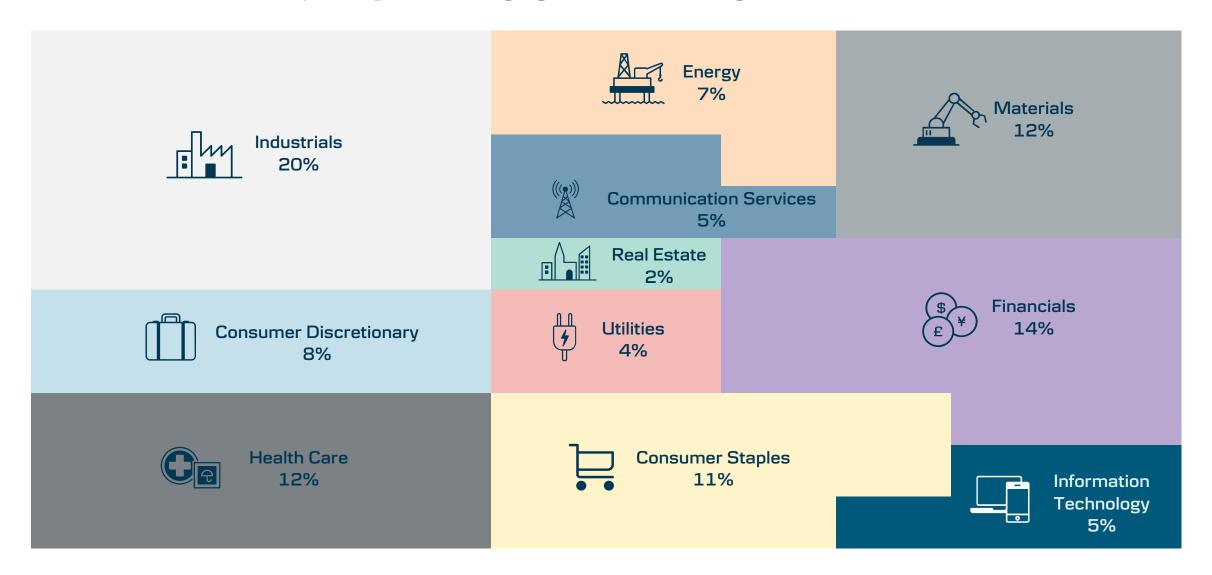
Danske Invest investment teams have engaged primarily with small, mid & large cap companies







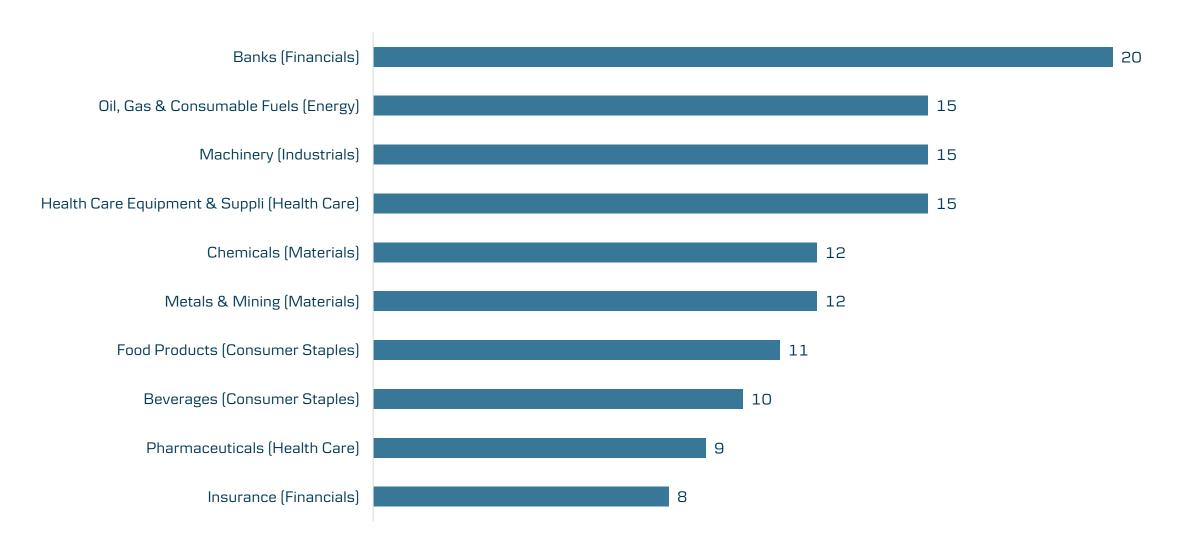
Sector distribution of companies engaged with during 2019





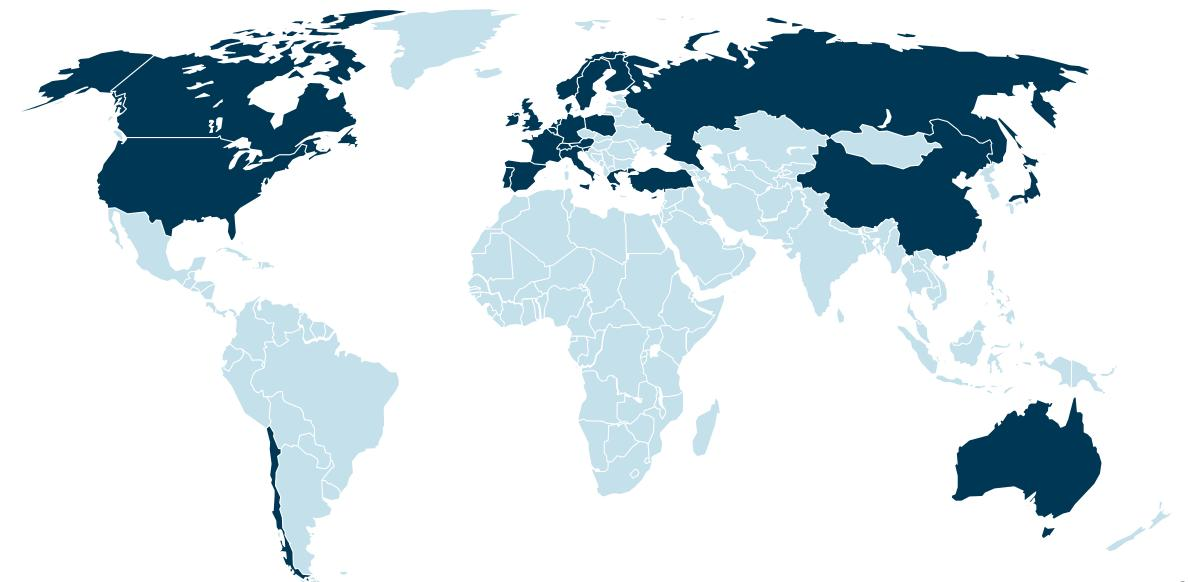


Top 10 industries most engaged with during 2019 Number of companies per industry (Sector in bracket)





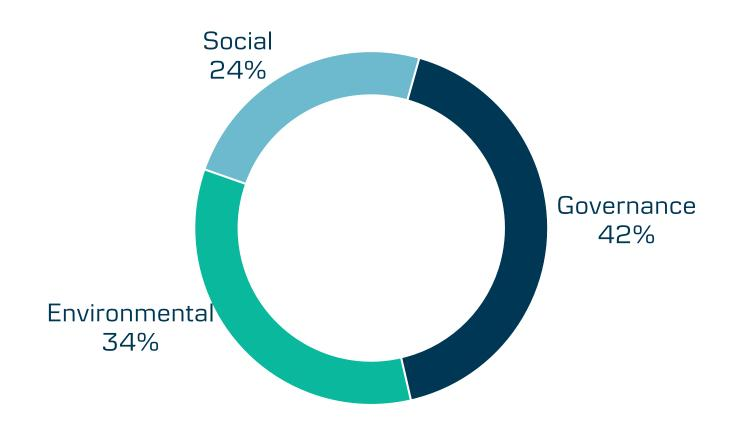
Engagement with companies domiciled in 29 countries







Split between ESG engagement themes





Split between ESG engagement themes across regions

36%

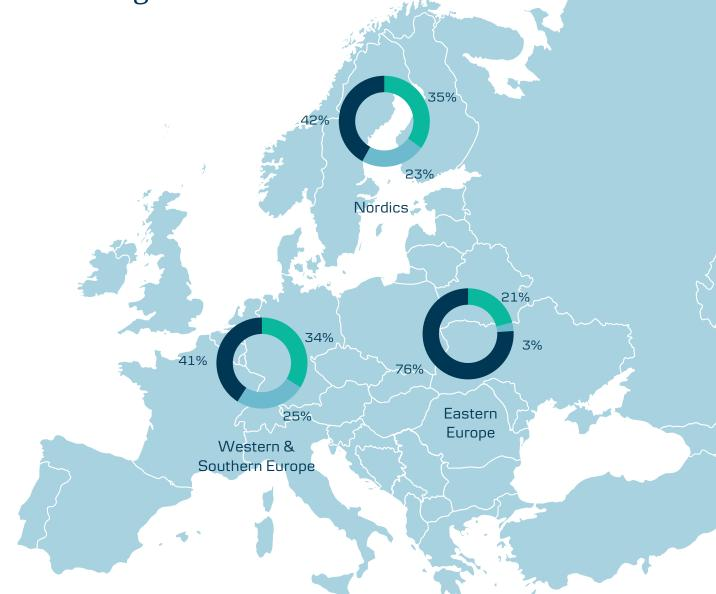
32%

Rest of the world



= Social

= Governance







102 ESG engagements topics have been addressed and discussed

```
GHG Emissions
Environmental Regulation Sustainability Certificates
                                                                                        Dividends
                                                                                                                                                                                                                           Green Financing
                                                                                                                                         ESG Issues In Fish Farming
                                                                                                                                                                                            A Access & Affordability
Employee Engagement, Diversity & Inclusion
                                                                  Customer Education Sustainable Transports M&A
                                                   Energy Efficiency Corporate Behaviour
     Sustainability Target Selling Practices & Product Labeling Ownership Structure Employee Retention

Overboarding Future Fit Responsible Marketing Activities in Occupied Territories Board Composition

Personnel Turnover Product Design & Lifecycle Management

Management of the Legal & Regulatory Environment

Systemic Risk Management Physical Impacts Of Climate Change Energy Consumption

Sustainable Lending Supply Chain Management

Research & Development

Profit Warring Consumption Sustainable Lending Supply Chain Management

Research & Development
Profit Warning Climate Neutrality Water & Wastewater Management Critical Incident Risk Management Board Leadership

Energy Transformation Indigenous Rights
Agriculture Human rights & Community Relations
Customer Privacy Environmental Incidents Automatization Military Sales Process
Anti-Trust Issues & Competitive Behaviour
Responsible Gaming Business Model Resilience Green Buildings

Profit Warning Climate Neutrality Water & Wastewater Management Critical Incident Risk Management
Board Leadership

Sustainability Integration & Research & Development

Competitive Behaviour Executive Compensation Product Development

Customer Privacy Environmental Incidents Automatization Military Sales Process

International Norms & Principals

Plastic/Recycling Products

Plastic/Recycling Products

Plastic/Recycling Products

Page letters Compliance
      Responsible Gaming Business Model Resilience Green Buildings
                                                                                                                                                                                           Capital Structure Resource Efficiency Regulatory Compliance Political Risk Digitalisation
         Regulations Executive Composition Incentive Programs
                 AML Issues & Handling Anti-Corruption Issues & Handling hare Buybacks Impact Measurements ESG Integration
                        Environmental Supply Chain Sustainable Products
Air Quality
Food Safety

Ecological Impacts Compliance Procedures

Materials Sourcing & Efficiency Corporate Governance

Environmental Issues

Materials Sourcing & Efficiency Corporate Governance

Environmental Issues

Tax IssueSustainable Shipping Labour Standards

SDGWaste & Hazardous Materials Management

Quality Management Data Security Data Privacy

Materials Sourcing & Efficiency Corporate Governance

Environmental Issues

Technology Disruption

Biodiversity

Circular Francing

Palm Oil Production
                                                                                                      Biodiversity Circular Economy
```





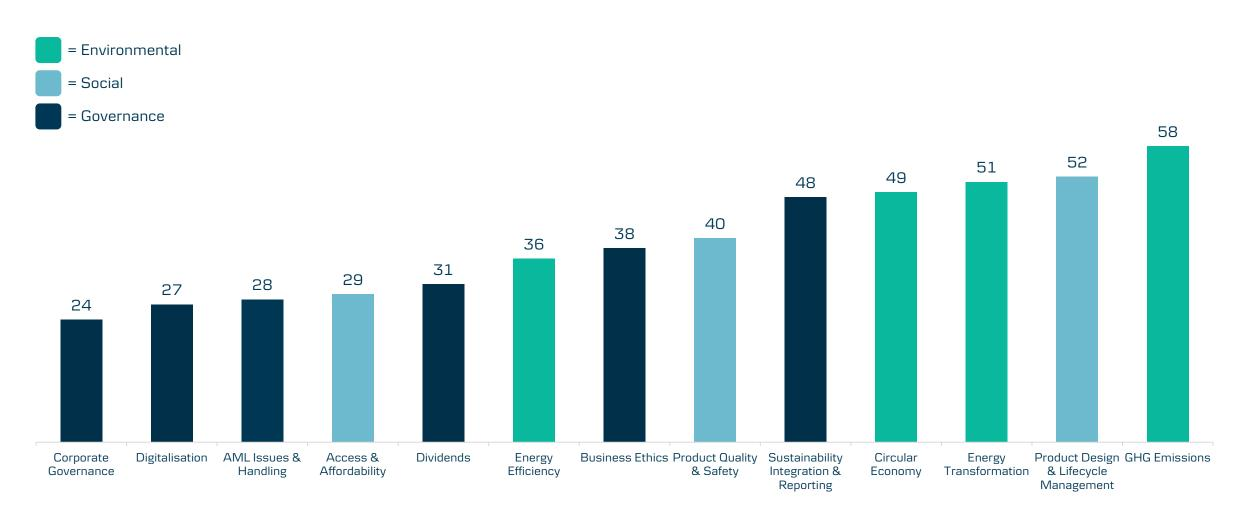
Most frequent ESG engagement topics across the E, S, and G theme

Environmental			Social			Governance		
Rank	Topic	Count	Rank	Topic	Count	Rank	Topic	Count
1	GHG Emissions	58	1	Product Design & Lifecycle Management	52	1	Sustainability Integration & Reporting	48
2	Energy Transformation	51	2	Product Quality & Safety	40	2	Business Ethics	38
3	Circular Economy	49	3	Access & Affordability	29	3	Dividends	31
4	Energy Efficiency	36	4	Customer Welfare	19	4	AML Issues & Handling	28
5	Sustainable Products	22	5	Selling Practices & Product Labeling	17	5	Digitalisation	27
6	Water & Wastewater Management	21	6	Supply Chain Management	11	6	Corporate Governance	24
7	Plastic/Recycling Products	19	7	Employee Health & Safety	11	7	M&A	19





Top 3 among the 102 ESG engagement topics: GHG Emissions; Product Design & Lifecycle Management and Energy Transformation







The majority of company interactions took place in the Nordic region





Rest of the world









Most commonly addressed ESG topics across geography

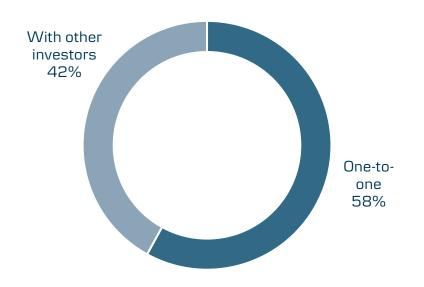




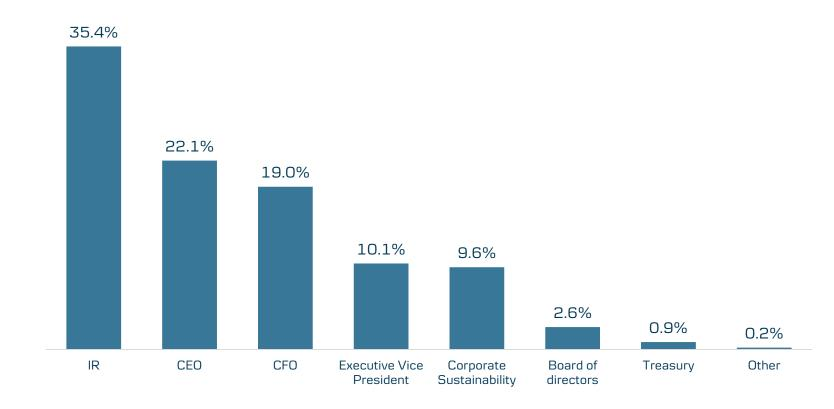


Company interactions are mainly one-to-one and with IR, CEO or CFO

Type of meeting



Share of meetings by level of participants





Engagement examples: GHG Emissions

58 engagements

Among the 564 total engagements focused on GHG Emissions.

GHG Emissions is the first most common topic for our portfolio managers to engage with companies on during 2019. GHG Emissions are emissions into earth's atmosphere of any type of various gases contributing to the greenhouse effect.

Company Example



Sector: Industrials

"Discussed with company on fuel consumption and CO2-emisions in drilling."



Sector: Consumer Discretionary

"The company's mission to bring down carbon emission footprint for its customers."



Sector: Consumer Staples

"The company's products with lower carbon footprint."





Topic addressed

in the following countries

Engagement examples: Product Design & Lifecycle Management

52 engagements

Among the 564 total engagements focused on Product Design & Lifecycle Management.

Product Design & Lifecycle Management is the second most common topic for our portfolio managers to engage with companies on during 2019. Product Design & Lifecycle Management refers to the handling of a good as it passes through the typical stages of its product life. It involves both the manufacturing and the marketing of the product.

Company Example



Sector: Consumer Staples

"Discussed with company the approach to reduce negative footprint throughout value chain."



Sector: Consumer Discretionary

"Plans on R&D, innovation and digitalization."



Sector: Industrial

"Discussed their focus on extending product lifecycle and positive outcome for environment."





Engagement examples: Energy Transformation



51 engagements

Among the 564 total engagements focused on Energy Transformation.

Energy Transformation is the third most common topic for our portfolio managers to engage with companies on during 2019. Energy Transformation is the shift from one type energy into another and might have major social, economic and political implications.

Company Example



Sector: Industrials

"Discussed company's build out of renewables, efficiency and recycling."



Sector: Consumer Discretionary

"The company's plans for launching electric cars, R&D."



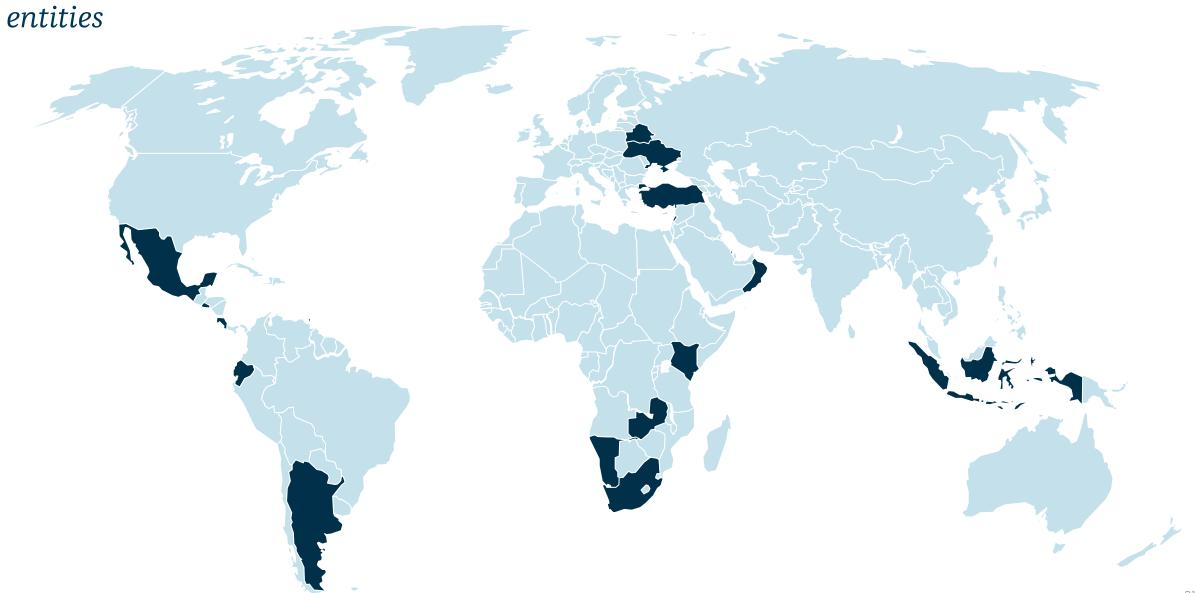
Sector: Industrials

"The company's plans on R&D, innovation and digitalization."





Sovereigns: The investment teams have had 38 engagements with 17 governmental






Sovereigns: In total, have 77 topics been discussed





Active Ownership Report: 2019 Part 2: Voting Report



This presentation is intended to be used as marketing material as defined by the European Directive 2014/65/EU dated 15 May 2014 (MiFID II) in Austria, Belgium, Denmark, Finland, France, Germany, Luxembourg, the Netherlands, Norway, Sweden, Switzerland and the United Kingdom.

Engagement Report introduction



The annual general meeting is an opportunity to voice our opinion, vote on issues of key importance to the running of a company, and contribute to the good governance of the company.



We exercise the right to vote at annual general meetings of Nordic and European companies where we represent relevant holdings. Unless required by special circumstances, holdings in passively managed funds are not subject to voting activities.



We vote either by ourselves or through a service provider. We log and publish our voting records.



In 2019, Danske Invest investment teams have had the following voting activities

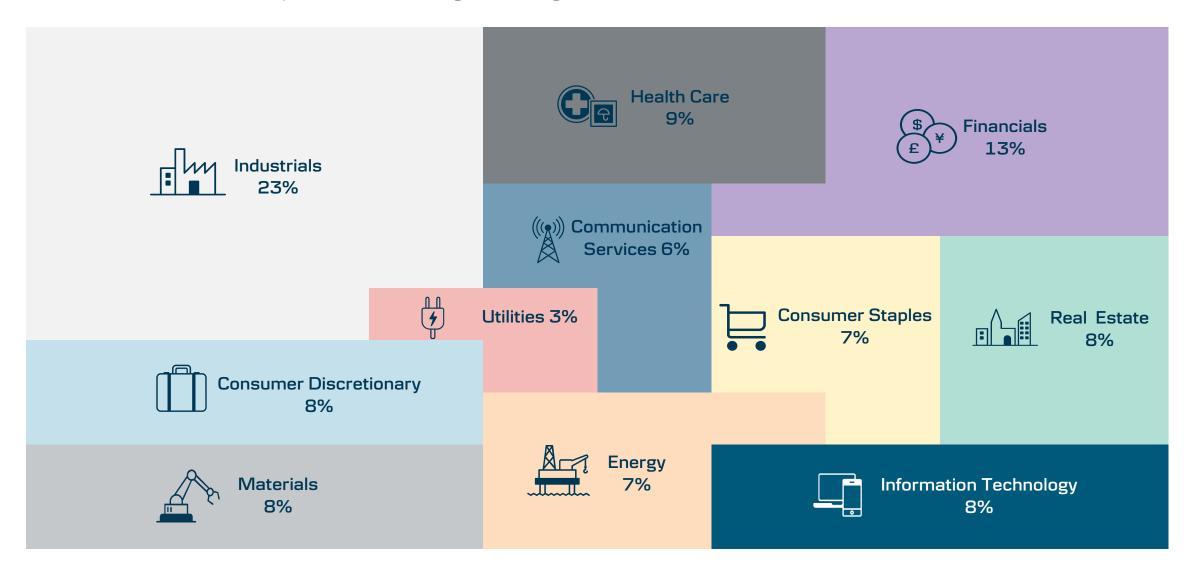








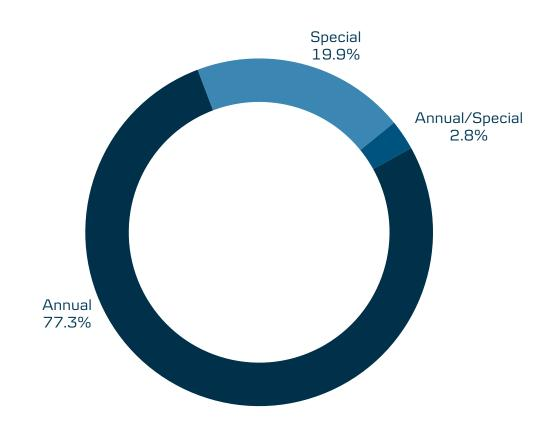
Sector distribution for our voting during 2019







Voted primarily at Annual General Meetings (AGM)







Voting distribution across countries











Danske Invest investment teams predominantly voted 'For' the proposals





Danske Invest investment teams predominantly voted 'For' the Management proposals







Danske Invest investment teams predominantly voted 'Against/Withhold' the Shareholder proposals





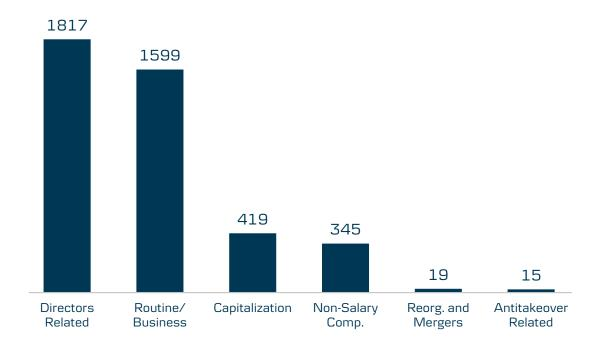


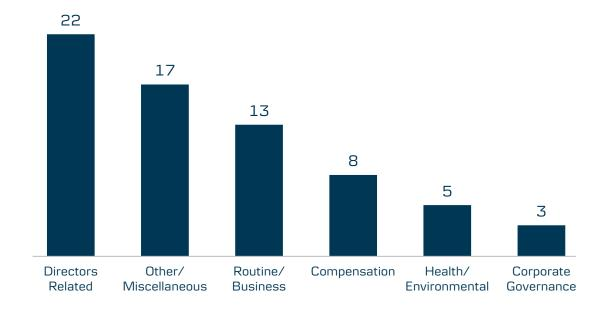
Most of the voted proposals have been Directors-related

Management proposals

A total of 4,214 proposals

Shareholder proposals A total of 68 proposals










Most common topics where we have voted against management recommendations





Disclaimer & contact information

This publication has been prepared by Wealth Management — a division of Danske Bank A/S ("Danske Bank"). Danske Bank is under supervision by the Danish Financial Supervisory Authority (Finanstilsynet).

This publication has been prepared for information purposes only and it is not to be relied upon as investment, legal, tax, or financial advice. The Reader must consult with his or her professional advisors as to the legal, tax, financial or other matters relevant to the suitability and appropriateness of an investment. It is not an offer or solicitation of any offer to purchase or sell any financial instrument. Whilst reasonable care has been taken to ensure that its contents are fair and true, and not misleading, no representation is made as to its accuracy or completeness and no liability is accepted for any loss arising from reliance on it. We accept no responsibility for the accuracy and/or completeness of any third party information obtained from sources we believe to be reliable but which have not been independently verified.

Any reference herein to any financial instrument and/or a particular issuer shall not constitute a recommendation to buy or sell, offer to buy, offer to sell, or a solicitation of an offer to buy or sell any such financial instruments issued by such issuer.

Danske Bank (acting on its own behalf or on behalf of other clients), its affiliates or staff, may perform services for, solicit business from, hold long or short positions in, or otherwise be interested in the investments (including derivatives), of any issuer mentioned herein.

Neither this document nor any copy of it may be taken or transmitted into the United States of America, its territories or possessions (the 'United States') or distributed directly or indirectly in the United States or to any U.S. person (as defined in Regulation S under the U.S Securities Act of 1933, as amended), including any national or resident of the United States, or any corporation, partnership or other entity organised under the laws of the United States.

Copyright © Danske Bank A/S. All rights reserved. This publication is protected by copyright and may not be reproduced in whole or in part without permission.

Danske Bank Asset Management — a division of Danske Bank A/S Holmens Kanal 2-12 DK-1092 Copenhagen, Denmark Company reg. no.: 61 12 62 28 Tel. +45 45 13 96 00

Fax +45 45 14 98 03

https://danskebank.dk/asset-management



Engagement during 2019, by company

3M Co.

A.P. Moller-Maersk A/S

AAK AB ABB Ltd.

ABN AMRO Group NV

Addtech AB Aeroflot

AF Poyry AB AIB Group PLC Air Liquide SA Aker ASA

Aker BP ASA Aksigorta A.S. Akzo Nobel NV Alfa Laval AB Alimak Group AB

ALROSA PJSC Altice N.V. A Ambea AB

Amerisafe Inc. Amgen Inc.

Anglo American Plc

Anheuser-Busch InBev SA/NV

Antofagasta Plc Ardagh Group S.A. Ashtead Group PLC ASML Holding NV Assa Abloy AB AstraZeneca Plc Atlas Copco AB

Attendo AB Autoliv, Inc.

AXA SA Axfood AB

Bayerische Motoren Werke AG

Baloise Holding AG

BASE SE

Bavarian Nordic A/S Becton Dickinson & Co.

Beiersdorf AG Beiier Ref AB BHP GROUP PLC BillerudKorsnas AB Björn Borg AB BNP Paribas S.A. Bonava AB

Booz Allen Hamilton Holding Corp

BorgWarner Inc. Boston Scientific Corp. Bravida Holding AB Bufab Holding AB Burford Capital Ltd.

CAE Inc. CaixaBank SA Campari Group Capgemini SE Carlsberg A/S Castellum AB

Chr. Hansen Holding Cisco Systems Inc.

Citrix Systems Inc. Cloetta AB R

CMS Energy Corp. Coca Cola Co.

Coca-Cola European Partners PL

Coloplast A/S Compass group

Conocophillips Continental AG

Conzzeta AG

Coor Service Management Holding Electrolux AB Corestate Capital Holding SA Corticeira Amorim SGPS SA Croda International PLC

CSL Ltd.

CVS Health Corp. Daimler AG

Dali Foods Group Co., Ltd.

Danaher Corp.

Danone

Danske Bank A/S Dassault Aviation SA

Demant

Devon Energy Corp.

DFDS A/S Diageo Plc

Diamondback Energy Inc.

Dino Polska S.A. DnB ASA

Dover Corp

Dow Chemical

DowDuPont Inc New

DSV

Dufry Group AG Reg Dustin Group AB

F.ON SF

East Japan Railway

ECO Animal Health Group PLC Edwards Lifesciences Corp.

Electricite de France (EDF)

Elekta AB Eli Lilly & Co. Eltel AB

Embracer Group AB

Enea AB ENEL SpA

FOG Resources Inc.

Epiroc AB Equinor ASA

Ericsson, Telefon AB Essilor International SA

Estee Lauder Co. Etalon Group PLC Eurofins Scientific SA Europear Mobility Group S.A.

Evraz Plc Fabege AB

FI Smidth & Co. A/S

Fortum Ovi

Fresenius Medical Care AG & Co.

KgaA

Gazprom Neft PJSC

GEA Group AG

General Dynamics Corp.

General Electric Co.

Genmah A/S Getinge AB

Gjensidige Forsikring ASA

Glencore Plc

Global Ports Investments Plc. Globaltrans Investment Plc.

GN Store Nord A/S Grupa Kety SA Handelsbanken AB

Heineken NV

Hennes & Mauritz AB

Hewlett Packard Enterprise Co.

Hexagon Ab Hiscox Ltd

Hoist Finance AB

Holmen AB

HSBC Holdings Hong Kong

Humana AB

Yara International ASA

Iberdrola SA ICA Gruppen AB

IMI Plc

Infineon Technologies Ag

Ing Groep NV

Intercontinental Hotels Group Plc



Telenet Group Holding NV

Thermo Fisher Scientific Inc.

Tofas Turk Otomobil Fabrikasi AS

Tupras-Turkiye Petrol Rafinerileri

Turk Telekommunikasyon AS

Ulker Biskuvi Sanayi A.S.

UPM-Kymmene Oyj

Telenor ASA

Temenos AG

Tesla Inc.

Telia Company AB

ThyssenKrupp AG

Thule Group AB

TietoEVRY Ovi

Tkh Group NV

Tmk Pao Gdr

Trelleborg AB

Total SA

Tryg A/S

Twilio Inc.

Twitter Inc.

Unilever NV

TUI AG

A.S.

Engagement during 2019, by company

Intesa Sanpaolo SpA Inwido AB ISS A/S JC Decaux SA JM AB Johnson & Johnson K2A Knaust & Andersson

Fastigheter AB **KBC Groep NV** Kerry Group Plc Koninkliike Ahold Delhaize N.V.

Kose Corp.

Kruk SA

Kuehne & Nagel International AG Latour Investment AB Liberty Global Group Plc A Lifco AB Lloyds Banking Group Plc Ord

Logitech International S.A. Lonza Group

Lsr Group PJSC

Lukoil Oil Company PJSC

Lundbeck Lundbergföretagen AB

Mavi Giyim Sanayive ve Ticaret AS Novozymes A/S

Medistim ASA Medtronic PLC Meggitt Plc Ord

Mettler-Toledo International Inc.

Michelin Mycronic AB Mytilineos Holdings SA

MMK

Mondelez International Inc. Motorola Solutions Inc.

Mowi ASA

MTU Aero Engines AG

Munters Group AB National Grid Plc Nederman Holding AB

Neste Corp. Nestle SA

NextEra Energy Inc.

NIBE Industrier AB Nobina AB

Nokia Oyj Nokian Renkaat Oyi

Nolato AB

Nordea Bank Abp

Nordic Entertainment Group AB

Norsk Hydro ASA

Nova Ljubljanska Banka dd

Novartis AG Novo Nordisk A/S NTT Docomo INC. Ocado Group PLC Orkla ASA

Orpea Orphazyme A/S Orsted A/S

Paccar Inc. Pandora AS

Pernod Ricard Peugeot sa **Philips**

Platzer Fastigheter Holding AB

Polski Koncern Naftowy ORLEN SA Sectra Procter & Gamble Co.

Publicis Groupe Qiwi Plc

RBS

Reckitt Benckiser Group Plc

Remy Cointreau Renault

ResMed Inc.

Resurs Holding AB

Rio Tinto Ord Roche Holding

Rockwell Automation Inc.

Rockwool International A/S

Royal Dutch Shell Plc Royal Unibrew A/S Rolls-Royce Holdings Plc

Rosneft Oil Co. Rotork Plc.

RWE AG S&P Global Inc. Sandvik AB Sanofi

SAS

SATS Itd. Tatneft PJSC Sherbank Of Russia PJSC TFI F2 AB

SCA AB Scandi Standard AB

Schibsted ASA Schneider Electric SE

Sensient Technologies Corp

SGS Shiseido Co Ltd

Siemens AG

Siemens Gamesa Renewable

Energy SA Symrise AG

Systemair AB

Skandinaviska Enskilda Banken AB Topdanmark A/S Skanska AB

SKF AB Softbank Group Corp

Solutions 30 SF

Solvay SA

Sony Corp.

Spotify Technology SA (USD) SSAB AB

SSF Plc Ord

Stillfront Group AB Stora Enso Oyj

Stryker Corp. Sunny Optical Technology Co Ltd

Swedbank AB Take-Two Interactive Software Inc. Veoneer, Inc.

Valeo Sa

vakifbank

Vallourec SA

36



Engagement during 2019, by company

Verizon Communications Inc.

Vestas Wind Systems A/S

Vinci SA

Vivendi SA

Vodafone Group Plc

Voestalpine AG

Volution Group Plc

Volvo Ab

VTB Bank PJSC

Wartsila Oyj Abp

Waters Corp.

Whirlpool Corp.

Zealand Pharma A/S



Voting during 2019, by company

A.P. Moller-Maersk A/S	Autoliv, Inc.	Conzzeta AG Coor Service Management Holding	Eni SpA	Iberdrola SA
AAK AB	AXA SA	AB	Epiroc AB	IMCD NV
ABB Ltd.	Balco Group AB	Corem Property Group AB	Essity AB	IMI Pic
Acron PJSC	Baloise Holding AG	CORESTATE Capital Holding SA	Fabege AB	Infineon Technologies AG
AddLife AB	BANK POLSKA KASA OPIEKI SA	Corticeira Amorim SGPS SA	Fastighets Balder AB	InterContinental Hotels Group Plc
Addnode Group AB	BASF SE	Craneware Plc	FastPartner AB	Investor AB
Addtech AB	Bavarian Nordic A/S	CRH Plc	Ferronordic Machines AB	INVISIO Communications AB
adidas AG	BillerudKorsnas AB	Croda International Plc	FILA - Fabbrica Italiana Lapis ed Affini SpA	Inwido AB
AF Poyry AB	Biotage AB	CVS Group Plc	FLSmidth & Co. A/S	ISS A/S
Akelius Residential Property AB	BOKU, Inc.	Davide Campari-Milano SpA	Gazprom Neft PJSC	Johnson Service Group Plc
Alfa Laval AB	Boliden AB	Dermapharm Holding SE	Genmab A/S	Jumbo SA
Allianz SE	Bravida Holding AB	Detsky Mir PJSC	Genova Property Group AB	Jyske Bank A/S
Alpha Financial Markets Consulting Plc	BRD Groupe Societe Generale SA (Romania)	DFDS A/S	Georgia Healthcare Group Plc	K2A Knaust & Andersson Fastigheter AB
ALROSA PJSC	British American Tobacco plc	Direct Line Insurance Group Plc	Globe Trade Centre SA	Kardex AG
Amadeus IT Group SA	Budimex SA	discoverIE Group Plc	GN Store Nord A/S	Kerry Group Plc
Ambea AB	Bufab Holding AB	DNB ASA	Grupa Kety SA	Keywords Studios Plc
Antofagasta Plc	Burford Capital Ltd.	Dometic Group AB	H. Lundbeck A/S	KGHM Polska Miedz SA
Applegreen Plc	Carlsberg A/S	DSV A/S	Heineken NV	Kinnevik AB
Arjo AB	Castellum AB	Dustin Group AB	Hemfosa Fastigheter AB	Klovern AB
Arrow Global Group Plc	CCC SA	ECO Animal Health Group Plc	Hennes & Mauritz AB	Knowit AB
ASML Holding NV	CD Projekt SA	Electrolux AB	Hexagon AB	Komercijalna banka AD
Assa Abloy AB	Coloplast A/S	Elekta AB	Hiscox Ltd.	Koninklijke Philips NV
AstraZeneca Plc	Compagnie Generale des Etablissements Michelin SCA	Emlak Konut Gayrimenkul Yatirim Ortakligi AS	HMS Networks AB	KRKA dd
Atal SA (Poland)	Concentric AB	Enel Russia PJSC	Hoist Finance AB	KRUK SA
Atlas Copco AB	Continental AG	Enel SpA	Husqvarna AB	Kungsleden AB



Voting during 2019, by company

Royal Dutch Shell Plc

Nobina AB

Nolato AB Roval Unibrew A/S Unipro PJSC KWS SAAT SF & Co. KGaA Swedbank AB Nordea Bank Abp S.C. Fondul Proprietatea SA Veoneer, Inc. Lagercrantz Group AB Swisscom AG Learning Technologies Group Plc Nordic Entertainment Group AB Sagax AB SyntheticMR AB Vestas Wind Systems A/S Samhallsbyggnadsbolaget I Norden Tallink Grupp AS Lectra SA Novartis AG Victoria Plc AB Tallinna Sadam AS Vitec Software Group AB Lifco AB Novo Nordisk A/S Sampo Ovi Sandvik AB Loomis AB Novozymes A/S Tatneft PJSC voestalpine AG Lundin Petroleum AB NP3 Fastigheter AB Sanne Group Plc Telia Co. AB Volati AB LVMH Moet Hennessy Louis Nyfosa AB Sanofi Temenos AG Volution Group Plc Vuitton SE Magnit PJSC Oil Co. LUKOIL PJSC TFF Group Santander Bank Polska SA Volvo AB Magnitogorsk Iron & Steel Works The Chemical Works of Gedeon **PJSC** Oriflame Holding AG SAP SF Richter Plc VSMPO-AVISMA Corp. PJSC Marlowe Plc Orphazyme A/S Scandi Standard AB THO Nordic AB VTB Bank PJSC Mavi Givim Sanavive ve Ticaret AS Orsted A/S Wartsila Ovi Abp Schneider Electric SE Thule Group AB Millicom International Cellular SA OSRAM Light AG Securitas AB TKH Group NV William Demant Holding A/S Wirtualna Polska Holding SA MMC Norilsk Nickel PJSC Siemens AG Topdanmark A/S Pandora AS Partners Group Holding AG Skandinaviska Enskilda Banken AB Total SA Mobile TeleSystems PJSC Yandex NV Skanska AB Modern Times Group MTG AB Platzer Fastigheter Holding AB Tre Kronor Property Investment AB Zurich Insurance Group AG Moscow Exchange MICEX-RTS Polski Koncern Naftowy ORLEN SA SNAM SpA Treatt Plc PJSC Powszechny Zaklad Ubezpieczen SNP Schneider-Neureither & Mytilineos Holdings SA Trelleborg AB SA Partner SF Premier Technical Services Group National Bank of Greece SA Solutions 30 SF Tristel Plc Ltd. Qiwi Plc National Grid Plc SSAB AB Troax Group AB NCC AB Reckitt Benckiser Group Plc Stendorren Fastigheter AB Trvg A/S Stillfront Group AB Turk Hava Yollari AO Nestle SA Rockwool International A/S Netcompany Group A/S Rosneft Oil Co. Svenska Cellulosa AB Turkiye Vakiflar Bankasi TAO NIBE Industrier AB Rotork Plc Svenska Handelsbanken AB **Unilever NV**

Sweco AB

Unilever Plc